

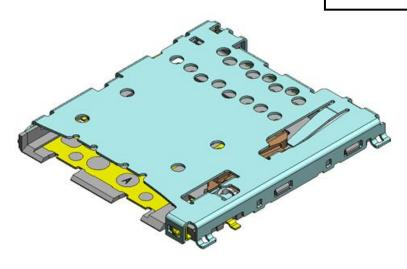


## microSD<sup>TM</sup> Memory Card Connector

## ST12 Series

CONNECTOR MB-0290-1 April 2015

## **RoHS Compliant**



#### **Outline**

Smartphones and tablet PCs that equip microSD<sup>TM</sup> cards are increasing.

The ST12 Series are push-push type connectors compatible with the microSD<sup>TM</sup> card, specified by SDA as a compact card for various hand-held devices.

#### **Features**

- Push-push type connector compatible with microSD<sup>TM</sup> card specified by SDA.
- ■1.4mm height, 13.7mm width, and 15.3mm depth (depth including card: 16.7mm).
- ■Good operability with 0.7mm push stroke, 3.8mm card eject length.
- ■Card insertion detection structure (D-SW), normally open type.
- ■Balanced EMI countermeasure with 7 hold-down points.
- ■Structure to prevent the card from popping out.
- ■Outer-lead type for easy checking and reworking.
- ■Pb-free, halogen-free compliant product.
- ■Supports automated mounting with an embossed tape.

#### **General Specifications**

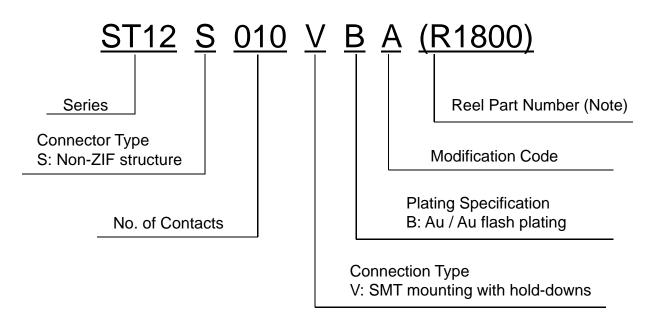
- ■No. of Contacts: 10 pos.
- ■Contact Resistance:
  - 100m  $\Omega$  max. (initial value)
- ■Dielectric Withstanding Voltage:
  - AC500Vr.m.s. for 1 minute
- ■Operating Temperature:
  - -25 Deg. C to +85 Deg. C
- ■Rated Current: 0.5A / terminal
- ■Rated Voltage: 10V / terminal
- ■Lifetime: 10,000 times

<sup>\*</sup> microSD™ is a trademark of <u>SD</u> Card <u>A</u>ssociation.

### Materials and Finishes

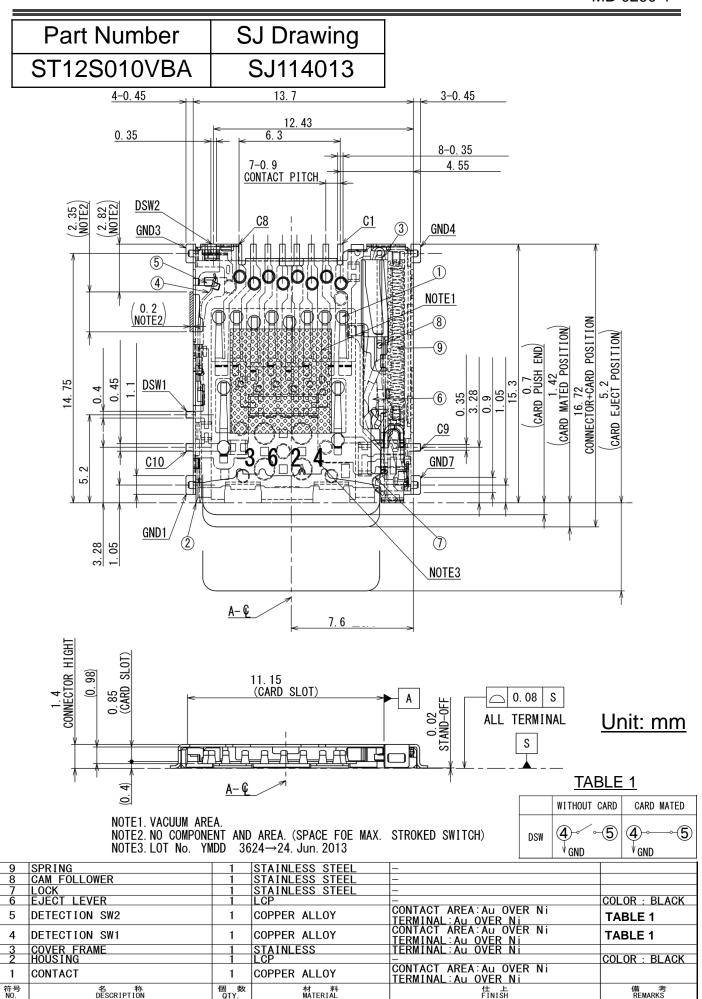
Component	Material	Finish
Signal Contact D-SW Contact	Copper alloy	Contact: Au plating over Ni Terminal: Au flash plating over Ni
Housing	Synthetic resin	
Cover	Stainless steel	Terminal area: Au flash plating over Ni
Eject Bar	Synthetic resin	
Lock	Stainless steel	
Spring	Stainless steel	
Cam Follower	Stainless steel	

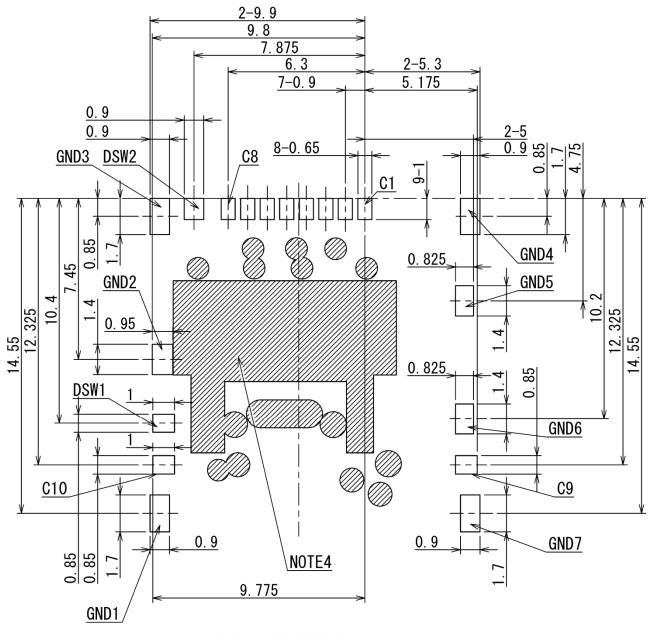
## **Ordering Information**



Note) An embossed tape reel contains 1,800 pcs.

Please contact us for details on embossed tape specifications.





NOTE4. NO PATTERN AREA.

# <u>Applicable Board Dimensions</u> (for reference)

Unit: mm

Note1) The drawing above is for reference only.

Please refer to our latest product drawing when using this product.

#### **Technical Documents**

Part Number	ST12S010VBA
SJ Drawing	Individual Product: SJ114012 Reeled Product: SJ114013
Specifications	JACS-10993
Handling Instructions	JAHL-10993

#### **Notice:**

- 1. The values specified in this brochure are only for reference. The products and their specifications are subject to change without notice. Contact our sales staff for further information before considering or ordering any of our products. For purchase, a product specification must be agreed upon.
- 2. Users are requested to provide protection circuits and redundancy circuits to ensure safety of the equipment, and sufficiently review the suitability of JAE's products to the equipment.
- 3. The products presented in this brochure are designed for the uses recommended below.

We strongly suggest you contact our sales staff when considering use of any of the products in any other way than the recommended applications or for a specific use that requires an extremely high reliability.

- (1) Applications that require consultation:
- (i) Please contact us if you are considering use involving a quality assurance program that you specify or that is peculiar to the industry, such as:

Automotive electrical components, train control, telecommunications devices (mainline), traffic light control, electric power, combustion control, fire prevention or security systems, disaster prevention equipment, etc.

(ii) We may separately give you our support with a quality assurance program that

you specify, when you think of a use such as:

Aviation or space equipment, submarine repeaters, nuclear power control systems, medical equipment for life support, etc.

(2) Recommended applications include:

Computers, office appliances, telecommunications devices (terminals, mobile units), measuring equipment, audiovisual equipment, home electric appliances, factory automation equipment, etc

#### Japan Aviation Electronics Industry, Limited

**Product Marketing Division** 

Aobadai Building, 3-1-19, Aobadai, Meguro-ku, Tokyo 153-8539

Phone: +81-3-3780-2882 FAX: +81-3-3780-2946

<sup>\*</sup> The specifications in this brochure are subject to change without notice. Please contact JAE for information.